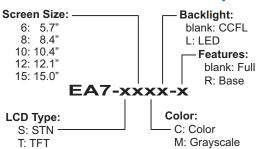
C-more Operator Panels Overview

Touch Panel Part Number Key:



Getting started

Installing the software and configuring the **C-more** panel is simple. You will need the following to successfully connect and configure a project for the panel:

- *C-more* touch panel 6", 8", 10", 12" or 15" model
- C-more Programming Software, p/n EA-PGMSW
- C-more programming cable, USB or Ethernet
- 24 VDC switching power supply (min. 1.5A, switching) or the optional *C-more* AC Power Adapter
- Personal Computer to run C-more programming software
- PLC communications cable (serial or Ethernet) to connect the *C-more* Touch Panel to your controller

Part Number	Description	Price
EA7-S6M-R	6-inch <i>C-more</i> grayscale STN touch panel (5.7 inch viewable screen), 15 shades of gray, 320 x 240 pixel QVGA screen resolution, 333 MHz CPU, 24 VDC (20.4-28.8 VDC operating range), NEMA 4/4X, IP65 (when mounted correctly; for indoor use only), non-replaceable backlight, 50,000 hour half-life. "Base Model: Built-in USB, no Ethernet or Compact Flash support.	<>
EA7-T6CL-R	6-inch <i>C-more</i> color TFT touch panel (5.7 inch viewable screen), 64K colors, 320 x 240 pixel QVGA screen resolution, 333 MHz CPU, 24 VDC (204-28.8 VDC operating range), NEMA 4/4X, IP65 (when mounted correctiv; for indoor use only), non-replaceable LED backlight, 50,000 hour half-life. Built-in USB, no Ethernet or Compact Flash support.	<>
EA7-S6M	6-inch <i>C-more</i> grayscale STN touch panel (5.7 inch viewable screen), 15 shades of gray, 320 x 240 pixel QVGA screen resolution, 333 MHz CPU, 24 VDC (20.4-28.8 VDC operating range), NEMA 4/4X, IPS6 (when mounted correctly; for indoor use only), non-replaceable backlight, 50,000 hour half-life. Built-in Ethernet and USB; supports Compact Flash.	<>
EA7-T6CL	6-inch <i>C-more</i> color TFT touch panel (5.7 inch viewable screen), 64K colors, 320 x 240 pixel QVGA screen resolution, 333 MHz CPU, 24 VDC (20.4-28.8 VDC operating range), NEMA 4/4X, IP65 (when mounted correctly; for indoor use only), non-replaceable LED backlight, 50,000 hour half-life. Built-in Ethernet and USB; supports Compact Flash.	<>
EA7-T8C	8-inch <i>C-more</i> color TFT touch panel (8.4 inch viewable screen), 64K colors, 640 x 480 pixel VGA screen resolution, 400 MHz CPU, 24 VDC (20.4-28.8 VDC operating range), NEMA 44X, IP65 (when mounted correctly; for indoor use only), user replaceable backlight, 50,000 hour half-life. Built-in Ethernet and USB; supports Compact Flash.	<>
EA7-T10C	10-inch <i>C-more</i> color TFT touch panel (10.4 inch viewable screen), 64K colors, 640 x 480 pixel VGA screen resolution, 400 MHz CPU, 24 VDC (20.4-28.8 VDC operating range), NEMA 4/4X, IP65 (when mounted correctly; for indoor use only), user replaceable backlight, 50,000 hour half-life. Built-in Ethernet and USB; supports CompactFlash.	<>
EA7-T12C	12-inch <i>C-more</i> color TFT touch panel (12.1 inch viewable screen), 64K colors, 800 x 600 pixel SVGA screen resolution, 400 MHz CPU, 24 VDC (20.4-28.8 VDC operating range), NEMA 4/4X, IP65 (when mounted correctly; for indoor use only), user replaceable backlight, 50,000 hour half-life. Built-in Ethernet and USB; supports CompactFlash.	<>
EA7-T15C	15-inch <i>C-more</i> color TFT touch panel (15.0 inch viewable screen), 64K colors, 1024 x 768 XGA screen resolution, 400 MHz CPU, 24 VDC (20.4-28.8 VDC operating range), NEMA 4/4X, IP65 (when mounted correctly; for indoor use only), user replaceable backlight, 50,000 hour half-life. Built-in Ethernet and USB; supports CompactFlash.	<>
EA-PGMSW	C-more touch panel Windows-based configuration software. Requires Windows 2000 (Service Pack 4), XP Home or Professional (Service Pack 2) or Vista. Notludes software installation guide and CD-ROM. Requires USB 1.1 or Ethernet connection to touch panel. Cables sold separately.	<>
USB-CBL-AB3	Standard 3-ft. (0.9m) USB 2.0 cable, A-type connector to B-type connector, used to connect personal computer to any <i>C</i> -more touch panel for setup and programming. (Note: Touch panels require a 24 VDC power source for configuration and operation.)	<>
USB-CBL-AB6	Standard 6-ft. (1.8m) USB 2.0 cable, A-type connector to B-type connector, used to connect personal computer to any <i>C-more</i> touch panel for setup and programming. (Note: Touch panels require a 24 VDC power source for configuration and operation.)	<>
USB-CBL-AB10	Standard 10-ft (3 meter) USB 2.0 cable, A-type connector to B-type connector, used to connect personal computer to any <i>C-more</i> touch panel for setup and programming. (Note: Touch panels require a 24 VDC power source for configuration and operation.)	<>
USB-CBL-AB15	Standard 15-ft. (4.6m) USB 2.0 cable, A-type connector to B-type connector, used to connect personal computer to any <i>C-more</i> touch panel for setup and programming. (Note: Touch panels require a 24 VDC power source for configuration and operation.)	



Company Information

Systems Overview

Programmable Controllers

Field I/O Software

C-more &

Drives

Starters

Motors & Gearbox

Steppers/ Servos

Motor Controls

Proximity Sensors Photo

Sensors Limit Switches

Encoders

Sensors
Pressure
Sensors

Temperature Sensors Pushbuttons/

Process

Lights

Relays/ Timers

Terminal Blocks &

Power

Circuit Protection

Enclosures

Tools

Pneumatics

Appendix

Product Index

Part #

C-more Selection Guide & Specifications

Model Specification	6" STN grayscale w/ base features	6" TFT color w/ base features	6" STN grayscale w/ full features	6" TFT color w/ full features
Part Number	EA7-S6M-R	EA7-T6CL-R	EA7-S6M	EA7-T6CL
T dit Numbor	2717 00111 11	2717 7002 11	EM COM	2717 7002
	-= 200 	**************************************	TEAGG	**************************************
				(Arrest 10
Price	<>	<>	<>	<>
Display Actual Size and Type	5.7" STN grayscale	5.7" TFT color	5.7" STN grayscale	5.7" TFT color
Color Scale	15 shades of gray	65,536 colors	15 shades of gray	65,536 colors
Display Viewing Area		4.54" x 3.4" [115.	2 mm x 86.4 mm]	
Screen Pixels		320 x 24	0 (QVGA)	
Display Brightness	150 cd/m² (NITS)	270 cd/m² (NITS)	150 cd/m² (NITS)	270 cd/m² (NITS)
LCD Panel Dot Pitch		0.36 mm :	x 0.36 mm	
Backlight Average Lifetime*		Approximately	7 50,000 hours	
Backlight User Replaceable		<u> </u>	lo .	
Touch Panel Type			ution, 1024 x 1024 touch area)	
СРИ Туре			CPU (333 MHz)	
Battery		<u> </u>	-BAT-1 (Manufacturer Part # CR2354)	
System Memory			32 MBytes	
System Flash Memory			2 MBytes	
Backup Memory (SRAM)		<u> </u>	mory (SRAM) 256 KBytes	OE 04DD : 1 1:1
Logging Data Memory	USB Pen Drive p/n SDC			CF-CARD, industrial grade, high speed /n SDCZ4-2048-A10 (Optional)
Number of Screens	Up to 9999 with ver. 2.40 and later — limited by project memory (10 MBytes)			
Realtime Clock			is still accessible if available)	
Calendar – Month/Day/Year			ery backup	
Screen Saver	Ye	, v	minute adjustable time, or can be disab	oled
Serial PLC Interface		<u> </u>	2/485 15-Pin D-sub (female)	
USB Port - Type B			SB Port – type B (ver. 1.2)	
USB Port – Type A Ethernet Port		·	tions – type A (ver. 1.2)	1400 Daga T
Audio Line Out		ailable ailable		//100 Base-T — requires amplifier and speaker(s)
CF Card – Slot #1	not available Optional: CompactFlash Memory Card p/n EA-CF-CARD, industrial grade, high speed, CF slot #1 located on top side of touch panel.			
Expansion Assembly (p/n EA-EXP-OPT)	not av	ailable	of the Expansion Assembly for The left slot of the Expansion	Module p/n EA-CF-IF in the right slot or installing CF card - Slot #2. Assembly is for future options.
Supply Power	24 VDC, -15%, +20% (20.4–28.8 V	'DC oper. range) (Use AC Power Adapte	r, p/n EA-AC, to power panel from a 100	0-240 VAC, 50/60 Hz. power source.)
Power Consumption	9W @ 24 VDC	9 W @ 24 VDC	10 W @ 24 VDC	11 W @ 24 VDC
Recommended Input Fuse		3.0 A DC	slow blow	
Operating Temperature	0 to 5	*	unding air temperature rating: 50 °C (1)	22 °F)
Storage Temperature			(-4 to +140°F)	
Humidity		10–85% RH, r		
Noise Immunity		9 , 11,	llse width: 1 μs, Rise time: 1 ns	
Withstand Voltage	1,00		ver supply input terminal and safety gro	ound
Insulation Resistance	1004404 0	<u></u>	oply input terminal and safety ground	- (O L)
Vibration			0 G: 10 sweep cycles per axis on each	* * *
Shock	1	<u> </u>	er axis, on 3 mutually perpendicular ax	es
Enclosure Environment			unted correctly. For indoor use only. Degree 2 Environment	
Agency Approvals Dimensions	UL, cUL, CE; UL file 157382			
Weight	6.140" x 8.047" x 1.697" [156.0 mm x 204.4 mm x 43.1 mm] 1.46 lb. [660 g] 1.43 lb. [650 g] 1.50 lb. [680 g] 1.48 lb. [670 g]			
		ge time it takes before the brighti	- 0	

^{*} NOTE: The backlight average lifetime is defined as the average usage time it takes before the brightness becomes 50% of the initial brightness. The lifetime of the backlight depends on the ambient temperature. The lifetime will decrease under low or high temperature usage.

e10-30 1 - 8 0 0 - 6 3 3 - 0 4 0 5 **Operator Interface**

C-more 8" TFT Color Touch Panel - Full Model

8-inch C-more color TFT touch panel (8.4 inch viewable screen), 64K colors, 640 x 480 pixel VGA screen resolution, 400 MHz CPU, 24 VDC (20.4-28.8 VDC operating range), NEMA 4/4X, IP-65 (when mounted correctly; for indoor use only), user replaceable backlight, 50,000 hour half-life. Built-in Ethernet and USB; supports Compact Flash.

Features

- 8.4" diagonal color TFT (Thin Film Transfer) LCD display with 64K colors
- 640 x 480 pixel resolution
- · 300 NITS display brightness
- · 50,000 hour average backlight lifetime, user replaceable
- · Analog resistive (1024 X 1024) touch screen allowing unlimited touch areas
- USB port B (program/download) and USB port A (USB device options)
- Ethernet 10/100 Base-T port (program/download & PLC comm)
- Remote Internet Access
- Serial PLC interface (RS-232/422/485)
- · CompactFlash card slot, built-in
- · Expansion assembly (optional) for CompactFlash devices (use with optional **CF Card Interface Module)**
- 24 VDC powered, 110 VAC power adapter (optional)
- Audio Line Out, stereo requires amplifier and speaker(s)
- 10 MByte project memory
- Data logging
- 0 to 50°C (32 to 122°F) operating temperature range
- NEMA 4/4X, IP65 compliant when mounted correctly, indoor use only
- Slim design saves panel space
- UL, cUL & CE agency approvals
- · 2-year warranty from date of purchase

Ethernet FTP - Email - Web Server USB Yes Data Logging Compac Yes Data Logging/Project Expansion Assembly CF Module & future modules Yes Audio Out Yes Speaker/Amplifier Connection Ethernet Yes Remote access over Internet





Part No. EA7-T8C

c(VL)us (E

<>	
PLC Drivers	
Serial	Avail.
Productivity3000	Yes
AutomationDirect CLICK	Yes
Direct LOGIC K-sequence	Yes
Direct NET	Yes
Modbus (Koyo Addressing)	Yes
Allon Bradlov DE1 Eull & Half Duploy	Voo

Allen-Bradley DH-485

CompactLogix™) Modbus RTU

Omron Host Link

025H

Fthernet

roductivity3000

Modbus TCP/IP

Direct LOGIC Ethernet

ntivity Modbus TCP/IF

Allen-Bradley EtherNet/IPT

Allen-Bradley EtherNet/IP Client - Tag Based (ControlLogix™ and CompactLogix™)

Server - Generic I/O Messaging*

Allen-Bradley EtherNet/IP Client

i-03, 04, 05 via AB ENI Adapter Omron FINS

Mitsubishi Q. QnA Ethernet

MicroLogix 1100 & SLC 5/05 via

native Ethernet port; MicroLogix 1000, 1100, 1200, 1400, 1500 & SLC

Siemens (S7-200 CPU, S7-300 CPU)

C200 Adapter C500

Omron FINS (CJ1, CS1

Mitsubishi Q, QnA Serial

Siemens PPI (S7-200 CPU

Mitsubishi Q02, Q02H, Q06H, Q12H

ntivity Modbus RTU

GE SNPX (90/30, 90/70), Micro 90, VersaMax Micro

Allen-Bradley DF1 Full & Half Duple Tag Based (ControlLogix™ ar

Steppers/ Servos llen-Bradley DF1 Full & Half Duple: Allen-Bradley PLC5 DF1 Yes

Controls Proximity

Company Information

Systems

Overview

Programmable

Controllers

Field I/O Software

Drives

Soft

Starters

Motors & Gearbox

Photo Sensors Limit Switches

Encoders

Sensors Pressure Sensors

Temperature

Pushbuttons/ Liahts

Process Relays/

Timers Comm.

Terminal Blocks & Wiring

Power Circuit


Protection Enclosures

Tools

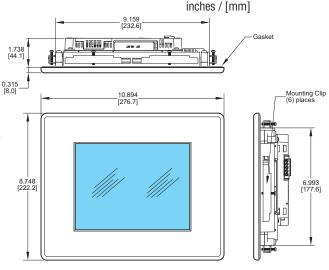
Pneumatics

Appendix Product Index

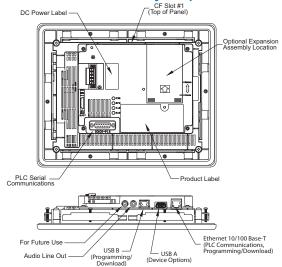
Part # Index

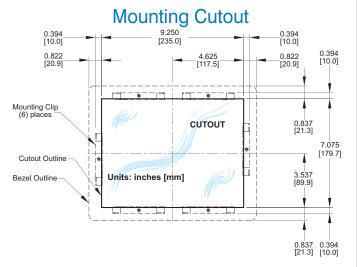


Dimensions



Ports & Memory Expansion





C-more 10" TFT Color Touch Panel - Full Model

10-inch C-more color TFT touch panel (10.4 inch viewable screen), 64K colors, 640 x 480 pixel VGA screen resolution, 400 MHz CPU, 24 VDC (20.4-28.8 VDC operating range), NEMA 4/4X, IP-65 (when mounted correctly; for indoor use only), user replaceable backlight, 50,000 hour half-life. Built-in Ethernet and USB; supports Compact Flash.

Features

- 10.4" diagonal color TFT (Thin Film Transfer) LCD display with 64K colors
- 640 x 480 pixel resolution
- 270 NITS display brightness
- 50,000 hour average backlight lifetime, user replaceable
- Analog resistive (1024 X 1024) touch screen allowing unlimited touch areas
- USB port B (program/download) and USB port A (USB device options)
- Ethernet 10/100 Base-T port (program/download & PLC comm)
- Remote Internet Access
- Serial PLC interface (RS-232/422/485)
- · CompactFlash card slot, built-in
- · Expansion assembly (optional) for CompactFlash devices (use with optional CF Card Interface Module)
- 24 VDC powered, 110 VAC power adapter (optional)
- · Audio Line Out, stereo requires amplifier and speaker(s)
- 10 MByte project memory
- Data logging
- 0 to 50°C (32 to 122°F) operating temperature range
- NEMA 4/4X, IP65 compliant when mounted correctly, indoor use only
- · Slim design save panel space
- UL, cUL & CE agency approvals
- 2-year warranty from date of purchase

Function Available Associated Features Ethernet FTP - Email - Web Server Yes USB Yes Data Logging Compact Flash Yes Data Logging/Project Expansion Assembly CF Module & future modules Yes Audio Ou Yes Speaker/Amplifier Connection Ethernet Yes Remote access over Internet







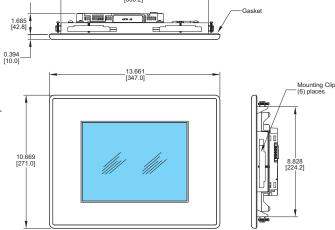
Part No. EA7-T10C


<--->

c(VL)us (E

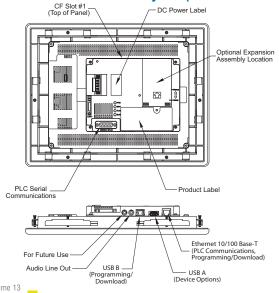
Dimensions

inches / [mm]

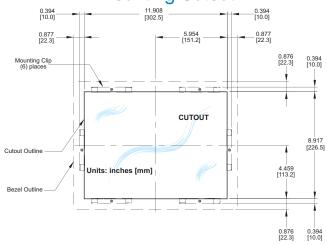




Ports & Memory Expansion



Mounting Cutout



1 - 8 0 0 - 6 3 3 - 0 4 0 5 **Operator Interface**

C-more 12" TFT Color Touch Panel - Full Model

12-inch **C-more** color TFT touch panel (12.1 inch viewable screen), 64K colors, 800 x 600 pixel SVGA screen resolution, 400 MHz CPU plus Graphic Accelerator chip, 24 VDC (20.4-28.8 VDC operating range), NEMA 4/4X, IP-65 (when mounted correctly; for indoor use only), user replaceable backlight, 50,000 hour half-life. Built-in Ethernet and USB; supports Compact Flash.

Features

- 12.1" diagonal color TFT (Thin Film Transfer) LCD display with 64K colors
- 800 x 600 pixel resolution
- 260 NITS display brightness
- 50,000 hour average backlight lifetime, user replaceable
- · Analog resistive (4096 X 4096) touch screen allowing unlimited touch areas
- USB port B (program/download) and USB port A (USB device options)
- Ethernet 10/100 Base-T port (program/download & PLC comm)
- Remote Internet Access
- Serial PLC interface (RS-232/422/485)
- · CompactFlash card slot, built-in
- · Expansion assembly (optional) for CompactFlash devices (use with optional CF Card Interface Module)
- 24 VDC powered, 110 VAC power adapter (optional)
- · Audio Line Out, stereo requires amplifier and speaker(s)
- 40 MByte project memory
- · Data logging
- 0 to 50°C (32 to 122°F) operating temperature range
- NEMA 4/4X, IP65 compliant when mounted correctly, indoor use only
- · Slim design saves panel space
- UL, cUL & CE agency approvals
- · 2-year warranty from date of purchase

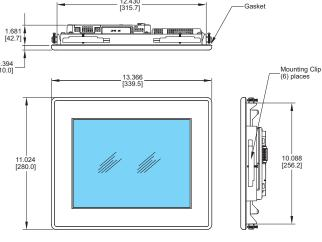
Function Available Associated Features Ethernet Yes FTP - Email - Web Server USB Yes Data Logging Compact Flash Yes Data Logging/Project Expansion Assembly Yes CF Module & future modules Audio Out Yes Speaker/Amplifier Connection Remote access over Internet Ethernet Yes





Dimensions

inches / [mm]



Part No. EA7-T12C

Company Information

Systems

Overview

Programmable

Controllers

Field I/O

Software

Drives

Soft

Starters

Motors &

Gearbox

Steppers/ Servos

Motor

Controls

Proximity

Photo

Limit

Switches

Encoders

Sensors

Pressure Sensors

Temperature

Pushbuttons/ Lights

Process

Relays Timers

Comm.

Terminal Blocks & Wiring

Power Circuit Protection

Enclosures Tools

Pneumatics

Appendix

Product

Index

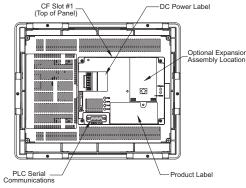
Index

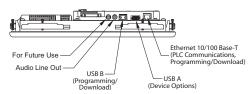
Sensors



PLC Drivers	
Serial	Avail.
Productivity3000	Yes
AutomationDirect CLICK	Yes
Direct LOGIC K-sequence	Yes
Direct NET	Yes
Modbus (Koyo Addressing)	Yes
Allen-Bradley DF1 Full & Half Duplex	Yes
Allen-Bradley PLC5 DF1	Yes
Allen-Bradley DH-485	Yes
Allen-Bradley DF1 Full & Half Duplex - Tag Based (ControlLogix™ and CompactLogix™)	Yes
Modbus RTU	Yes
Entivity Modbus RTU	Yes
GE SNPX (90/30, 90/70), Micro 90, VersaMax Micro)	Yes
Omron Host Link C200 Adapter C500	Yes
Omron FINS (CJ1, CS1)	Yes
Mitsubishi FX	Yes
Mitsubishi Q02, Q02H, Q06H, Q12H, Q25H	Yes
Mitsubishi Q, QnA Serial	Yes
Siemens PPI (S7-200 CPU)	Yes
Ethernet	
Productivity3000	Yes
Direct LOGIC Ethernet	Yes
Modbus TCP/IP	Yes
Entivity Modbus TCP/IP	Yes
Allen-Bradley EtherNet/IP™ Server - Generic I/O Messaging*	Yes
Allen-Bradley EtherNet/IP Client - Tag Based (ControlLogix™ and CompactLogix™)	Yes
Allen-Bradley EtherNet/IP Client - MicroLogix 1100 & SLC 5/05 via native Ethernet port; MicroLogix 1000, 1100, 1200, 1400, 1500 & SLC 5-03, 04, 05 via AB ENI Adapter	Yes
Omron FINS	Yes
Mitsubishi Q, QnA Ethernet	Yes
Siemens (S7-200 CPU, S7-300 CPU)	Yes

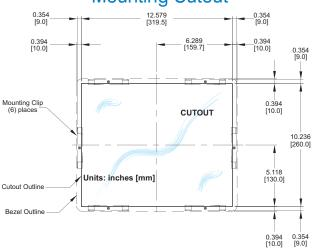
Ports & Memory Expansion





www.automationdirect.com/C-more

Mounting Cutout



e10-39

C-more 15" TFT Color Touch Panel - Full Model

15-inch C-more color TFT touch panel (15.0 inch viewable screen), 64K colors, 1024 x 768 XGA screen resolution, 400 MHz CPU plus Graphic Accelerator chip, 24V DC (20.4-28.8 VDC operating range), NEMA 4/4X, IP-65 (when mounted correctly; for indoor use only), user replaceable backlight, 50,000 hour half- life. Built-in Ethernet and USB; supports Compact Flash.

Features

- 15.0" diagonal color TFT (Thin Film Transfer) LCD display with 64K colors
- 1024x 768 pixel resolution
- 220 NITS display brightness
- 50,000 hour average backlight lifetime, user replaceable
- Analog resistive (4096 X 4096) touch screen allowing unlimited touch areas
- USB port B (program/download) and USB port A (USB device options)
- Ethernet 10/100 Base-T port (program/download & PLC comm)
- Remote Internet Access
- Serial PLC interface (RS-232/422/485)
- CompactFlash card slot, built-in
- · Expansion assembly (optional) for CompactFlash devices (use with optional CF Card Interface Module)
- 24 VDC powered, 110 VAC power adapter (optional)
- Audio Line Out, stereo requires amplifier and speaker(s)
- 40 MByte project memory
- Data logging
- 0 to 50°C (32 to 122°F) operating temperature range
- NEMA 4/4X, IP65 compliant when mounted correctly, indoor use only
- Slim design saves panel space
- UL, cUL & CE agency approvals
- 2-year warranty from date of purchase

Associated Features Function Available Ethernet FTP - Email - Web Server Yes USB Yes Data Logging Compact Flash Data Logging/Project Expansion Assembly CF Module & future modules Yes Speaker/Amplifier Connection Audio Out Ethernet Yes Remote access over Internet

Part No. EA7-T15C



<--->

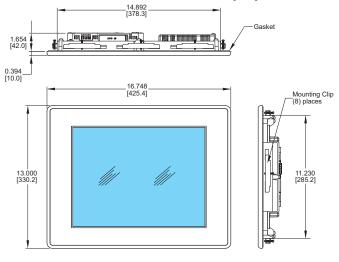






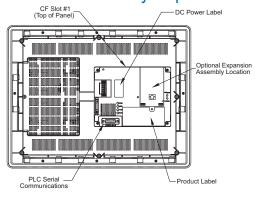
Dimensions

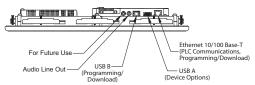
inches / [mm]



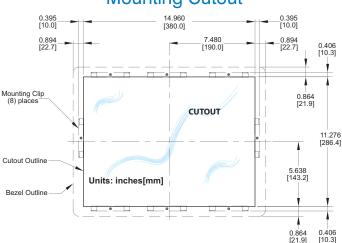
PLC Drivers	
Serial	Avail.
Productivity3000	Yes
AutomationDirect CLICK	Yes
Direct LOGIC K-sequence	Yes
Direct NET	Yes
Modbus (Koyo Addressing)	Yes
Allen-Bradley DF1 Full & Half Duplex	Yes
Allen-Bradley PLC5 DF1	Yes
Allen-Bradley DH-485	Yes
Allen-Bradley DF1 Full & Half Duplex	
- Tag Based (ControlLogix™ and	Yes
CompactLogix™)	
Modbus RTU	Yes
Entivity Modbus RTU	Yes
GE SNPX (90/30, 90/70),	Yes
Micro 90, VersaMax Micro)	163
Omron Host Link	Yes
C200 Adapter C500	
Omron FINS (CJ1, CS1)	Yes
Mitsubishi FX	Yes
Mitsubishi Q02, Q02H, Q06H, Q12H, Q25H	Yes
Mitsubishi Q, QnA Serial	Yes
Siemens PPI (S7-200 CPU)	Yes
Ethernet	
Productivity3000	Yes
Direct LOGIC Ethernet	Yes
Modbus TCP/IP	Yes
Entivity Modbus TCP/IP	Yes
Allen-Bradley EtherNet/IP™ Server - Generic I/O Messaging*	Yes
Allen-Bradley EtherNet/IP	
Client - Tag Based (ControlLogix™ and CompactLogix™)	Yes
Allen-Bradley EtherNet/IP Client - MicroLogix 1100 & SLC 5/05 via	
native Ethernet port; MicroLogix 1000, 1100, 1200, 1400, 1500 & SLC	Yes
5-03, 04, 05 via AB ENI Adapter	l
Omron FINS	Yes
Mitsubishi Q, QnA Ethernet	Yes
Siemens (S7-200 CPU, S7-300 CPU)	Yes

Ports & Memory Expansion



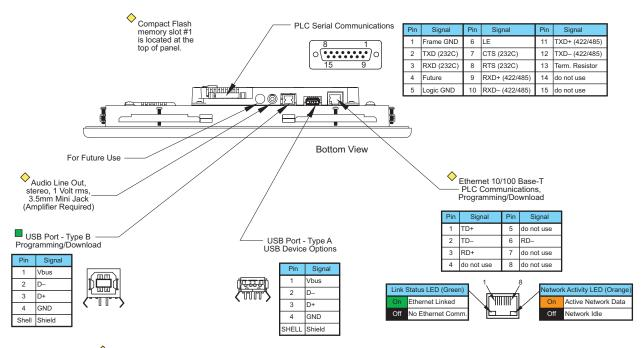


Mounting Cutout



e10-40 **Operator Interface** 1 - 8 0 0 - 6 3 3 - 0 4 0 5

C-more Communication Ports



Note: Device is not available on Base Feature touch panels, part numbers EA7-S6M-R and EA7-T6CL-R.

Note: Use USB Programming Cable, such as p/n USB-CBL-AB15.

Ethernet Port

The Ethernet port has several uses:

- · Download program to panel
- Communicate to PLCs/PCs
- Send e-mail
- Access FTP server
- · Act as a Web server
- Remote Internet Access

The Ethernet port has an RJ-45 8-wire modular connector with green and orange LEDs.

- The orange LED indicates the Ethernet communication status. It illuminates when there is data activity on the network.
- The green LED indicates link status and illuminates when a link is established.

Ethernet connections:

- Productivity3000
- Direct LOGIC Ethernet
- Modbus TCP/IP
- Allen-Bradley EtherNet/IP Server -Generic I/O Messaging (ControlLogix , CompactLogix , and FlexLogix)
- Allen-Bradley EhterNet/IP Client -Tag Based (ControlLogix, CompactLogix, and FlexLogix")
- Allen-Bradley EtherNet/IP Client -MicroLogix 1100 & SLC 5/05, both via native Ethernet port
- Allen-Bradley MicroLogix 1000, 1100, 1200, 1500, SLC 5-03/04/05, all via ENI Adapter
- Entivity Modbus TCP/IP
- Omron Ethernet FINS
- Siemens Ethernet ISO over TCP

Note: The base panels (-R part numbers) do not include an Ethernet port, and do not have these capabilities.

USB Port B

Program **C-more** via the USB programming port. It's fast and easy, with no baud rate settings, parity, or stop bits to worry about. We stock standard USB cables for your convenience. USB Port B can be used to upload or download projects to and from a PC.

USB Port A

The Universal Serial Bus (USB) Port A is a standard feature for all models and can be used to connect various USB HID (Human Input Device) devices to the panel, such as:

- USB pen drives, (SDCZ4-2048-A10)
- USB keyboards
- USB barcode scanners
- USB card scanners

C-more can log data to the USB pen drive as well as load projects to the panel from the pen drive. You can also back up project files and panel firmware.

Sound Interface (Audio Line Out)

When attached to an amplifier and speaker(s), **C-more** can play warning sounds or pre-recorded messages such as: "conveyor is jammed". **C-more** supports WAV type files. The output is stereo.

Serial Port

The serial port is an RS-232, RS-422 or RS-485 female 15-pin D-sub connector. Use this port for serial connections to PLCs. The port supports the following PLC protocols:

All AutomationDirect.com PLCs: Productivity3000 **Direct**LOGIC K-sequence **Direct**NET Modbus (Koyo Addressing) CLICK

Allen Bradley: DF1 Full & Half Duplex DF1 Full & Half Duplex - Tag Based PLC5 DF1 DH485

Modbus RTU
Entivity Modbus RTU
GE SNPX (90/30, 90/70, Micro 90, VersaMax Micro)
Omron:
Host Link (C200 Adapter, C500)
FINS (CJ1, CS1)
Mitsubishi:
Melsec FX
Q/QnA
Siemens PPI (S7-200 CPU)

Company Informatio

Systems Overview

Programmable Controllers

Field I/O

Software

ner HMI

Drives
Soft
Starters

Motors & Gearbox

Steppers/ Servos

Motor Controls

Proximity Sensors

Photo Sensors Limit

Switches

Current Sensors

Pressure Sensors Temperature

ensors

Pushbuttons/ Lights

Process
Relays/
Timers

Comm.

Terminal Blocks &

Wiring

Power

Circuit Protection

Enclosures

Tools
Pneumatics

Appendix

Product Index

Part #

C-more Communication Protocols & Cables

	C	ompatibility Table	
PLC Family	Model		Protocols
120 7 4111111		1200/1400/1500,	DH485/AIC/AIC+
	MicroLogix 1000/1100/1200/1400/1500, SLC 5-/01/02/03, PLC5		DH463/AIC/AIC+
	MicroLogix 1000, 1100	, 1200 and 1500	DE1 Half Duplay, DE1 Full Duplay
	SLC 5-/03/04/05 ControlLogix™, Compa	rtl naiv™ Elevl naiv™	DF1 Half Duplex; DF1 Full Duplex
	PLC-5	oteogix , i toxeogix	DF1 Full Duplex
Allen-Bradley		ogix, FlexLogix - Tag Based	DF1 Half Duplex; DF1 Full Duplex
, mon Diauto,	ControlLogix, Compactl Generic I/O Messaging	_ogix, FlexLogix -	EtherNet/IP Server
		Logix, FlexLogix - Tag Based	Eurorito y II Gorvoi
	MicroLogix 1100 & SLO both via native Ethernet	port	EtherNet/IP Client
	MicroLogix 1000, 1100 SLC 5-03/04/05, all via	, 1200, 1400,1500 &	
Modbus TCP/IP	Modbus TCP/IP device		Modbus TCP/IP
GE	90/30, 90/70, Micro 90	-	SNPX
UL	FX Series	, VEISAIVIAX IVIICIU	FX Direct
	Q02, Q02H, Q06H, Q12	PH 025H	Q CPU
Mitsubishi	Q, QnA Serial	ii, quoi	QnA Serial
	Q, Qna Ethernet		QnA Ethernet
Omron	C200 Adapter, C500		Host Link
Omion	CJ1/CS1 Serial, CJ1/C		FINS
Modicon	984 CPU, Quantum 113 Series 110 CPU: 311-y	3 CPU, AEG Modicon Micro x, 411-xx, 512-xx, 612-xx	Modbus RTU
0.	S7-200 CPU. RS-485 S		PPI
Siemens	S7-200 CPU, S7-300 C		Ethernet ISO over TCP
Due du eticitu 2000	Productivity3000 Serial	(P3-550)	AutomationDirect P3000 Serial
Productivity3000	Productivity3000 Ethern	net (P3-550)	AutomationDirect P3000 Ethernet
CLICK	all		AutomationDirect Modbus (CLICK)
			K-Sequence
	DL05/DL06	all	Direct NET
	DL03/DL00		Modbus (Koyo addressing)
	D1 105	H0-ECOM/H0-ECOM100	Direct LOGIC Ethernet
	DL105	all	K-Sequence
		D2-230	K-Sequence K-Sequence
		D2-240	Direct NET
		D2-250/D2-250-1/D2-260	K-Sequence
	DL205		Direct NET
			Modbus (Koyo addressing)
		D2-240/D2-250-1/D2-260	Direct NET
		Using DCM	Modbus (Koyo addressing)
		H2-ECOM/H2-ECOM100	Direct LOGIC Ethernet
		D3-330/330P (Requires the use of a Data Communications Unit)	Direct NET
		D3-340	Direct NET
DirectLOGIC	DL305		K-Sequence
		D3-350	Direct NET
			Modbus (Koyo addressing) Direct NET
		D3-350 DCM	Modbus (Koyo addressing)
			K-Sequence
		D4-430	Direct NET
		D4-440	K-Sequence
		D4-440	Direct NET
	DL405		K-Sequence
		D4-450	Direct NET
			Modbus (Koyo addressing) Direct NET
		All with DCM	Modbus (Koyo addressing)
		H4-ECOM/H4-ECOM100	Direct LOGIC Ethernet
	H2-WinPLC (Think & Γ	00) Live V5.2 or later and	Think & Do Modbus RTU
	Studio any version	,	(serial port)
	H2-WinPLC (Think & Do) Live V5.5.1 or later and Studio V7.2.1 or later		Think & Do Modbus TCP/IP (Ethernet port)
	Otadio VI.Z.I OI IAIGI		(Economic port)

Cable	Cable	Price
Description	Part Number	FIIGE
Productivity3000 AutomationDirect CLICK. DirectLOGIC PLC RJ-12 port, DL05, DL06, DL105, DL205, D3-350, D4-450 & H2-WinPLC (RS-232C)	EA-2CBL	<>
Direct LOGIC (VGA Style) 15-pin port, DL06, D2-250 (250-1), D2-260 (RS-232C)	EA-2CBL-1	<>
<i>Direct</i> LOGIC PLC RJ-11 port, D3-340 (RS-232C)	EA-3CBL	<>
Direct LOGIC DL405 PLC 15-pin D-sub port, DL405 (RS-232C)	EA-4CBL-1	<>
Direct LOGIC PLC 25-pin D-sub port, DL405, D3-350, DL305 DCU and all DCM's (RS-232C)	EA-4CBL-2	<>
Allen-Bradley MicroLogix 1000, 1100, 1200, 1400 & 1500 (RS-232C)	EA-MLOGIX-CBL	<>
Allen-Bradley SLC 5-03/04/05 ControlLogix, CompactLogix, FlexLogix, DF1 port (RS-232C)	EA-SLC-232-CBL	<>
Allen-Bradley PLC-5 DF1 port (RS-232C)	EA-PLC5-232-CBL	<>
Allen-Bradley SLC 500 DH485 port (RS-485A)	EA-DH485-CBL	<>
GE 90/30, 90/70, Micro 90, VersaMax Micro 15-pin D-sub port (RS-422A)	EA-90-30-CBL	<>
MITSUBISHI FX Series 25-pin port (RS-422A)	EA-MITSU-CBL	<>
MITSUBISHI FX Series 8-pin mini-DIN (RS-422A)	EA-MITSU-CBL-1	<>
OMRON Host Link C200 Adapter, C500 (RS-232C)	EA-OMRON-CBL	<>



NOTE: EZTouch serial PLC communication cables are compatible with C-more touch panels.

EA-2CBL



EA-2CBL-1



e10-42 1 - 8 0 0 - 6 3 3 - 0 4 0 5 **Operator Interface**

C-more Computer Programming Connections

Using the C-more Programming Software for project development, the touch panel can be connected to a PC (personal computer) in one of several ways:

- Connect a USB Programming Cable such as (USB-CBL-AB15) from a USB port type A on the PC to the USB type B programming port on the C-more touch panel. The USB connection is for direct connection only and does not support USB hubs.
- Connect the *C-more* touch panel to a PC via an Ethernet hub or switch, and CAT5 Ethernet cables (full feature panels only). Multiple panels can be programmed in this configuration.
- Use an Ethernet crossover cable directly between the *C-more* touch panel's Ethernet port and the PC Ethernet port (full feature panels only).

Following are the minimum system requirements for running C-more Programming Software (p/n EA-PGMSW) on a PC:

- Personal Computer with a 333 MHz or higher processor (CPU) clock speed recommended; Intel® Pentium/Celeron family, or AMD® K6/Athlon/Duron family, or compatible processor recommended
- Keyboard and Mouse or compatible pointing device
- Super VGA color video adapter and monitor with at least 800 x 600 pixels resolution (1024 x 768 pixels recommended) 64K color minimum
- 300 MB free hard-disk space
- 128 MB free RAM (512 MB recommended); 512 MB free RAM (1 GB recommended) for Vista
- CD-ROM or DVD drive for installing software from the CD
- USB port or Ethernet 10/100 Mbps port for project transfer from software to touch panel (Ethernet port not available on -R models)
- Operating System Windows* Vista, Windows* XP Home / Professional Edition or Windows* 2000 with Service Pack 4.

USB Programming Cable



Part No. USB-CBL-AB15

Other lengths available see USB-CBL-AB3, USB-CBL-AB6, USB-CBL-AB10 on page 9-27

Stride™ **Ethernet Switch**



Message is sent out only from the port connected to destination device Company Information

Systems Overview Programmable

Controllers

Field I/O

Software

Drives

Soft

Starters

Motors &

Gearbox

Steppers/ Servos

Controls

Proximity

Photo

Limit

Switches

Encoders

Sensors

Pressure Sensors

Temperature

Pushbuttons/

Lights

Process

Relays

Timers Comm.

Terminal Blocks & Wiring

Power

Circuit Protection

Enclosures

Pneumatics

Appendix

Product

Index

Tools

Sensors

Part No. SE-SW5U

<--->

Ethernet Configuration Kit



Part No. RT-CNFGKIT

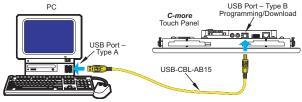
<--->

The Ethernet Configuration Kit includes a five-port 10/100 Base-T Ethernet switch, four straight-through cables, and one crossover cable. (The cables are at least five feet in length.) The kit provides a great convenience for configuring systems, demonstration systems or basic control projects using Ethernet.

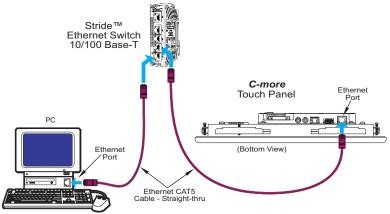
Operator Interface

e10-43

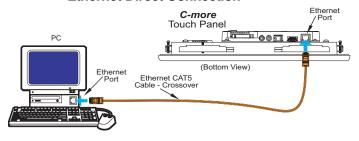
USB Connectivity PC



Ethernet Connectivity via a Hub or Switch



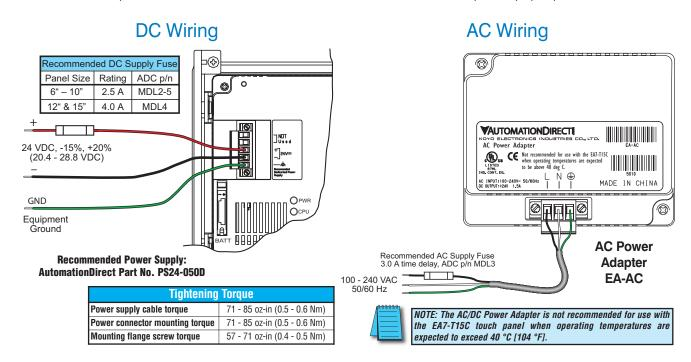
Ethernet Direct Connection



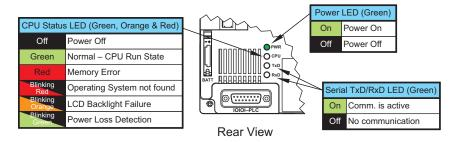
C-more Power Connection Wiring

Providing Power to the Touch Panel

- · Connect a dedicated 24 VDC switching power supply rated for a minimum of 1.5 Amps to the DC connector on the rear of the **C-more** touch panel. Connect the ground terminal to a proper equipment ground.
- or, install a C-more AC Power Adapter (EA-AC) to the rear of the touch panel and connect an AC voltage source of 100-240 VAC, 50/60Hertz, to its AC connector.
- then, turn on the power source and check the LED status indicators on the rear of the *C-more* touch panel for proper operation.



C-more LED Status Indicators



WARNING: To minimize the risk of potential safety problems, you should follow all applicable local and national codes that regulate the installation and operation of your equipment. These codes vary from area to area and it is your responsibility to determine which codes should be followed, and to verify that the equipment, installation, and operation are in compliance with the latest revision of these codes.

Equipment damage or serious injury to

personnel can result from the failure to follow all applicable codes and standards. We do not guarantee the products described in this publication are suitable for your particular application, nor do we assume any responsibility for your product design, installation, or operation.

If you have any questions concerning the installation or operation of this equipment, or if you need additional information, please call us at 1-800-633-0405 or 770-844-4200.

This publication is based on information that was available at the time it was printed.

At Automationdirect.com® we constantly strive to improve our products and services, so we reserve the right to make changes to the products and/or publications at any time without notice and without obligation. This publication may also discuss features that may not be available in certain revisions of the product.

e10-44 **Operator Interface** 1 - 8 0 0 - 6 3 3 - 0 4 0 5

Accessories

The C-more touch panels can be enhanced with

the accessories below:				
Part Number	Description	Price		
EA-AC	The AC/DC Power Adapter, EA-AC, is for <i>C-more</i> touch panels only, and is powered from a 100-240 VAC, 50/60 Hertz power source. The adapter provides 24 VDC @ 1.5 A Power Fault features help protect data being logged to CompactFlash during power failures. The <i>C-more</i> panel must have firmware version 1.21 Build 6.18E or higher for proper operation.	<>		
EA-EXP-OPT	C-more I/O Module Expansion Assembly, used to hold secondary CompactFlash Adapter (EA-CF-IF) and future option modules	<>		
EA-CF-IF	CompactFlash Card Adapter Module, used when adding secondary CompactFlash option to Expansion Assembly. Compatible with EA-CF-CARD Compact-Flash memory card accessory.	<>		
EA-CF-CARD	512 MB CompactFlash Memory Option, industrial grade, high speed memory for non-volatile storage.	<>		
EA-6-ADPTR	6-inch mounting adapter plate, REQUIRED to mount a 6 inch C-more touch panel into enclosures with legacy wide-bezel EZTouch cutouts. Converts a 8.932 inch x 6.223 inch cutout to 7.522 inch x 5.625 inch cutout.	<>		
EA-ADPTR-4	D-SUB 15-pin 90 degree PLC serial communication port adapter (allows a PLC communication cable to be plugged in at a 90 degree angle to reduce panel depth requirements)	<>		
EA-COMCON-3	D-SUB 15-pin to 6-terminal PLC serial communication port adapter to allow wire terminal connections for RS-422/485 PLC communication cable.	<>		
EA-6-COV2	Non Glare 6 Inch Screen Cover, protective overlay used to protect the touch screen while helping to reduce the glare from external light sources. (pk of 3)	<>		
EA-8-COV2	Non Glare 8 Inch Screen Cover, protective overlay used to protect the touch screen while helping to reduce the glare from external light sources. (pk of 3)	<>		
EA-10-COV2	Non Glare 10-Inch Screen Cover, protective overlay used to protect the touch screen while helping to reduce the glare from external light sources. (pk of 3)	<>		
EA-12-COV2	Non Glare 12-Inch Screen Cover, protective overlay used to protect the touch screen while helping to reduce the glare from external light sources. (pk of 3)	<>		
EA-15-COV2	Non Glare 15-Inch Screen Cover, protective overlay used to protect the touch screen while helping to reduce the glare from external light sources. (pk of 3)	<>		
SDCZ4-2048-A10	USB Pen Drive, 2GB, SanDisk Cruzer micro Pen Drive. Compatible with Windows 98SE, ME, 2000, XP and Mac OS 9.1.x+, OS X 10.1.2+ Certified Windows XP and Mac OS X. Recommended for use with the <i>C-more</i> Operator Touch Panels.	<>		

Accessories at a glance:



CF Card Interface Module

Accessory Locations

CompactFlash

Memory Card: EA-CF-CARD

COMPACT-FLASH

MEMORY CARD

EA-CF-CARD

CF card plugs

into slot #1 at top of panel.

CF





D-SUB 15 pin 90 degree Comm Port Adapter: EA-ADPTR-4

Terminal Block Adapter

D-SUB 15 pin to

EA-COMCON-3

USB Pen Drive,

2GB: SDCZ4-2048-A10

left slot for future.

00 🗐 😇



Company Information

Systems Overview

Field I/O Software

Drives

Soft Starters

Motors &

Gearbox

Steppers/ Servos

Controls Proximity Sensors

Photo Sensors

Limit

Switches

Encoders

Current

Sensors Pressure Sensors Temperature

Pushbuttons/

Lights

Process

Relays/ Timers

Comm.

Terminal Blocks &

Programmable Controllers

Non glare 12 inch screen cover: FA-12-COV2 (pk of 3)



Non glare 10 inch screen cover: EA-10-COV2 (pk of 3)



Non glare 8 inch screen cover:



EA-8-COV2 (pk of 3)



Non glare 6 inch screen cover: EA-6-COV2 (pk of 3)







NOTE: CompactFlash memory card designations - CF Slot #1 is at the top of the panel and CF Slot #2 is the CF Card Interface Module, p/n EA-CF-IF.



USB PEN DRIVE SDCZ4-2048-A10

AC/DC Power Adapter EA-AC

C-more TOUCH PANEL



NOTE: Refer to the individual product data sheets that are included with the accessories for additional information.

Wiring Power

> Circuit Protection

Enclosures

Tools Pneumatics

Appendix

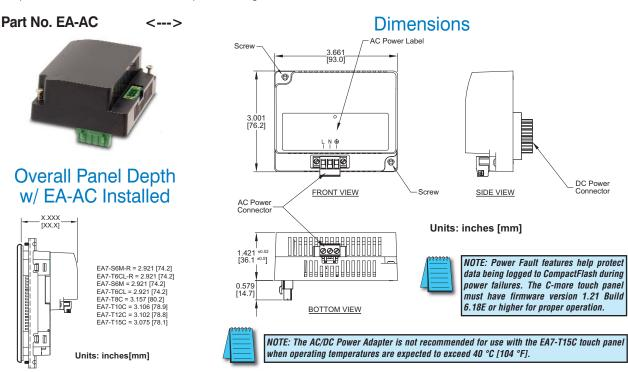
Product Index

Part # Index

AC/DC Power Adapter

The AC/DC Power Adapter provides dedicated DC power to the panel if using 110 VAC as a power source. The AC/DC Power Adapter provides some features that a normal DC power supply cannot provide. The adapter provides a power loss signal to the touch panel that can be used to track power outages. This

signal also allows the touch panel by way of a timed sequence to stop writing data to CompactFlash memory devices providing a controlled shutdown for increased data logging reliability.



AC/DC Power Adapter Specifications				
Part Number	EA-AC	Static Electricity Discharge Resistance	Compliant with IEC61000-4-2, Contact: 4 kV, Air: 8 kV	
Input Voltage & Frequency	100-240 VAC; 50/60 Hertz	Agency Approvals	UL508, cUL, CE, EMC EN61132-2	
Voltage Range	85-264 VAC w/ Under Voltage and Over Voltage Shutdown	Environment	No corrosive gas or conductive dust	
Permissible Momentary Power Failure	Within 40 ms	Grounding	Ground resistance: less than 100 ohm	
Input Power	68 VA or less	Dimensions - inches [mm]	3.00" (H) x 3.66" (W) x 1.42" (D) [76.2 mm x 93.0 mm x 36.1 mm] (Excluding DC Power Connector.)	
Operating Temperature Range	0 °C to 50 °C [32 to 122 °F] (For the EA7-T15C touch panel, maximum temperature is 40° C [104 °F] for the power adapter.)	Weight	6.13 oz. [175 g]	
Storage Temperature Range	-20 to 60 °C [-4 to 140 °F]	Cooling Method	Natural convection when installed on vertically mounted touch panel.	
Operating & Storage Humidity	10-85% RH (non-condensing)	Included Parts	AC Power Connector, Data Sheet Insert	
Noise Immunity	1000 VAC p-p (Pulse width 1 µs, rise time: 1 ns), with proper ground connection on AC terminal block.	Removable AC Power Connector	EA-AC-CON or DECA Switchlab MC101-508-03G Secure with (2) captive M2.5 screws, torque to 70 oz-in [0.5 Nm]	
Hi-Pot	1000 VAC, 1 minute, with proper ground connection on AC terminal block.	Output Voltage and Ripple	21.6 - 26.4 VDC, Ripple < 100 mV p-p	
Insulation Resistance	500 VDC, 10 M ohm or above, with proper ground connection on AC terminal block.	Output Current	Maximum 1.5 A	
Vibration	Compliant with IEC61131-2	Inrush Current	For 100 VAC: 15 A, 3 ms or less For 240 VAC: 20 A, 3 ms or less	
Shock	Pulse shape: Sine half wave, Peak acceleration: 147 m/s² (15 G), X, Y, Z: 3 directions, 2 times each	Power Fail Detection Voltage	58 VAC ±5%	
Thermal Protection	140 °C [284 °F], with autorecovery	Mounting to Touch Panel	Secure with (2) spring loaded captive M3-20 screws, torque to 50 oz-in [0.35 Nm]	
Short Circuit Protection	85 VAC: 2.6 A, 100 VAC: 2.8 A, 264 VAC: 3.9 A			

e10-46 Operator Interface 1 - 8 0 0 - 6 3 3 - 0 4 0 5

Expansion Assembly

The **C-more** Expansion Assembly allows installation of the optional CF Card Interface Module (shown below) for CF card use and also provides a slot for future option modules. Although the full featured models have a built-in CompactFlash slot, some users may require additional CF memory for data logging.

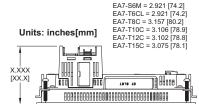
The optional Expansion Assembly can be installed on the rear of all but the 6-inch base models. This attachable assembly currently allows installation of an additional CompactFlash card with the use of the CF Card Interface Module. More options will be available in the future.

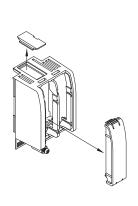
Dimensions

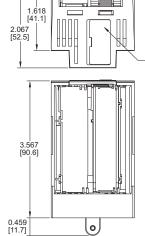
Part No. EA-EXP-OPT

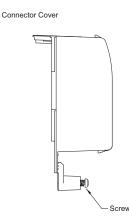


Overall Panel Depth w/ EA-EXP-OPT Installed









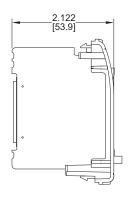
Units: inches [mm]

CF Card Interface Module

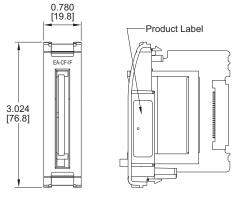
The **C-more** CF Card Interface Module is used with the Expansion Assembly to allow use of standard CompactFlash cards, such as the CompactFlash Memory (EA-CF-CARD). The CF card can be used for data logging or as project backup.

Part No. EA-CF-IF





Dimensions



Units: inches [mm]

Company Information

Systems Overview

Programmable

Field I/O

Software

Drives

Soft Starters

Motors &

Gearbox Steppers/ Servos

Controls

Proximity

Photo Sensors

Limit Switches

Encoders Current Sensors

Pressure

Temperature

Pushbuttons/ Lights

Process

Relays/ Timers

Comm.

Terminal Blocks & Wiring

Power

Circuit Protection

Enclosures

Tools

Pneumatics Appendix

Product

Index

512 MB CompactFlash Memory Card

EA-CF-CARD is a 512 MB high speed industrial grade CompactFlash memory card for non-volatile storage. Its 85 °C operating temperature makes it perfect for data logging in industrial applications (recommended for *C-more* touch panels). This is a standard "off the shelf" CompactFlash.

Part No. EA-CF-CARD



<--->

Specifications/Features:

- CompactFlash[™] Compatibility
- W/E Endurance 100,000 cycles
- Data transfer rate: 16 MB/second
- \bullet Operating Temp: -13 to 185°F (-25 to 85°C)
- Operating Humidity 85% max, non-condensing
- Storage Temp: -13 to 194 °F (-25 to 90°C)
- Storage Humidity 95% max, non-condensing

USB Pen Drive

Part No. SDCZ4-2048-A10



<--->

The SanDisk Cruzer Micro is an extremely small 2GB USB Flash Drive (UFD) that connects to a USB port. Users can easily store their logging data, project data, key documents and images on a Cruzer Micro and transfer them to another computer with a USB port.

Specifications/Features:

- Dimensions: 7.9 mm x 18.95 mm x 52.2 mm (H x W x L)
- · Stylish, metal casing
- Hi-Speed USB 2.0 certified (backwards compatible with all USB 1.1 ports)
- Compatible with Windows 2000, XP, Vista and Mac OS 9.1.x+, OS X v10.1.2+
- Certified Windows XP, Vista and Mac OS X

* For Windows only

6" Adapter Plate

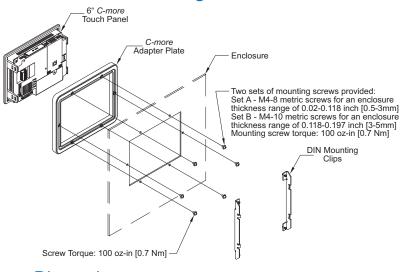
The adapter plate simplifies the retrofit of a new C-more 6" touch panel into an existing cabinet cutout for an EZTouch (units sold by AutomationDirect) 6" wide bezel touch panel, such as our part number EZ-S6C-K, EZ-S6C-F, EZ-S6M-R or EZ-S6M-F.

A NEMA 4/4X gasket is included. Please note that all sizes of the C-more touch panels have the same cutout as similarly sized EZTouch thin bezel (slim) touch panels, allowing quick replacement.

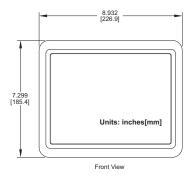
Part No. EA-6-ADPTR

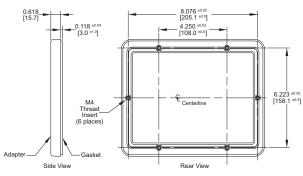


Mounting Details



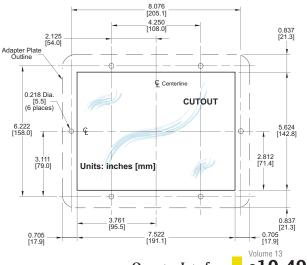
Dimensions





Cutout Dimensions





Company Information

Systems Overview

Programmable

Field I/O

Software

Drives

Soft Starters

Motors & Gearbox

Steppers/ Servos

Controls

Proximity

Photo Sensors

Limit Switches

Encoders Current Sensors

Pressure Sensors

Temperature

Pushbuttons/ Lights

Process

Relays/ Timers Comm.

Terminal Blocks & Wiring

Power

Circuit Protection

Enclosures

Tools

Pneumatics

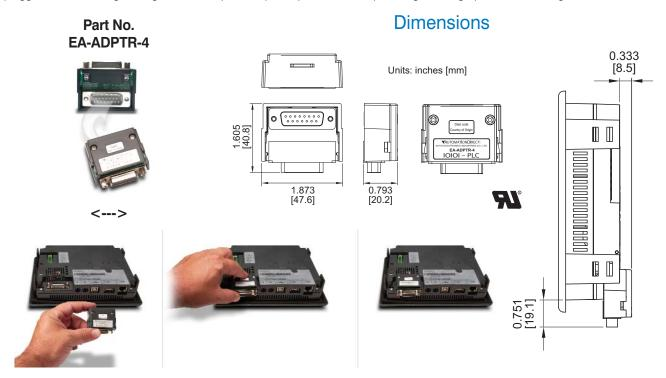
Appendix

Product Index

Index

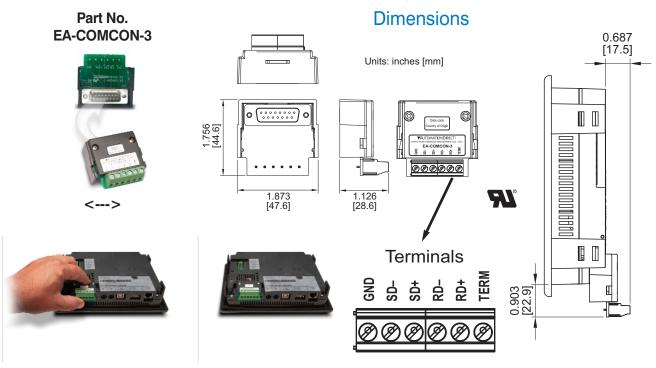
D-SUB 15-pin 90-degree Communication Port Adapter

The EA-ADPTR-4 adapter plugs into the 15-pin serial port on the rear of the panel to allow a PLC communication cable to be plugged in at a 90 degree angle to reduce panel depth requirements. 15-pin straight through pin-out. UL Recognized.



D-SUB 15-pin to Terminal Block Adapter

The EA-COMCON-3 adapter plugs into the 15-pin serial port on the rear of the panel to allow wire terminal connections for an RS-422/RS-485/DH-485 PLC communication cable. UL Recognized.



Non-glare Screen Covers (in packages of 3)

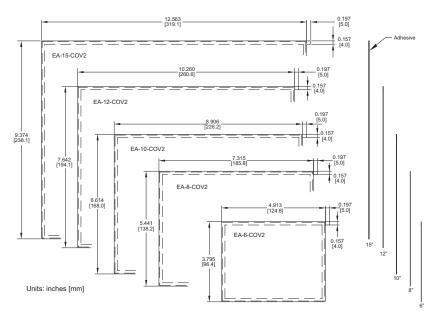
The non-glare screen covers are protective overlays used to protect the touch screen while helping to reduce the glare from external light sources.

Part Nos. EA-6-COV2, EA-8-COV2, EA-10-COV2, EA-12-COV2 and EA-15-COV2

Dimensions




EA-6-COV2 <--->
EA-8-COV2 <--->
EA-10-COV2 <--->
EA-12-COV2 <--->
EA-15-COV2 <--->



Installation











NOTE: The Protective Cover ships with a thin protective sheet on the face of the cover that needs to be carefully removed. If your panel is not clear, the protective sheet may not have been removed.

Company Information

Systems Overview

Programmable

Field I/O

Software

C-more & other HMI

Drives

Soft Starters

Motors & Gearbox

Steppers/ Servos

Motor Controls

Proximity Sensors

Photo Sensors Limit Switches

Encoders

Current Sensors

Pressure

Sensors
Temperature

Pushbuttons/ Lights

Process

Relays/ Timers

Comm.

Terminal Blocks & Wiring

Power

Circuit Protection

Enclosures

Tools

Pneumatics

Appendix

Product Index

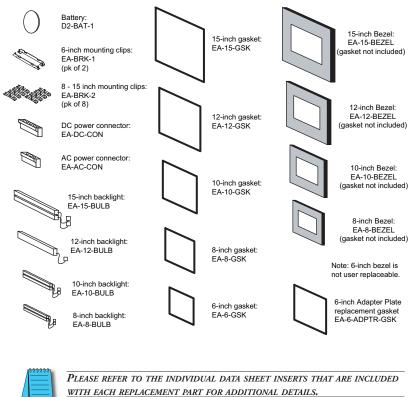
Part # Index

C-more Replacement Parts

The optional replacement parts can be used to replace damaged, worn or lost **C-more** components.

Part Number	Description	Price
D2-BAT-1	Replacement Battery	<>
EA-BRK-1	6" Panel Mounting Clip Replacements (2 per pk.)	<>
EA-BRK-2	8"-15" Panel Mounting Clip Replacements (8 per pk.)	<>
EA-DC-CON	DC Panel Power Connector Replacement	<>
EA-AC-CON	AC Power Adapter Connector Replacement	<>
EA-15-BULB	15" Panel Backlight Bulb Replacement	<>
EA-12-BULB	12" Panel Backlight Bulb Replacement	<>
EA-10-BULB	10" Panel Backlight Bulb Replacement	<>
EA-8-BULB	8" Panel Backlight Bulb Replacement	<>
EA-15-GSK	15" Panel Gasket Replacement	<>
EA-12-GSK	12" Panel Gasket Replacement	<>
EA-10-GSK	10" Panel Gasket Replacement	<>
EA-8-GSK	8" Panel Gasket Replacement	<>
EA-6-GSK	6" Panel Gasket Replacement	<>
EA-15-BEZEL	15" Panel Bezel Replacement	<>
EA-12-BEZEL	12" Panel Bezel Replacement	<>
EA-10-BEZEL	10" Panel Bezel Replacement	<>
EA-8-BEZEL	8" Panel Bezel Replacement	<>
EA-6-ADPTR-GSK	6" Adapter Plate Gasket Replacement	<>

Replacement parts at a glance:



Replacement Battery Part No. D2-BAT-1



Backup Battery (supplied with new panels) C-more panels use battery backed RAM to store retentive values for internal tags. This battery will last for up to two years, and is easy to replace. You can even set up an alarm condition, and let C-more remind you when the battery needs replacing. The C-more panels come with the D2-BAT-1 already installed.

NOTE: The D2-BAT-1 is the same battery used in our DL06, D2-250(-1), D2-260 and D3-350 PLC products.

6" Panel Mounting Clips Part No. EA-BRK-1



Spare panel mounting clips for 6-inch **C-more** touch panels. Package of 2 clips with 4 screws.

8"-15" Panel Mounting Clips Part No. EA-BRK-2



Spare panel mounting clips for the 8-inch through 15-inch **C-more** touch panels. Package of 8 clips with 8 screws.



CAUTION - The battery used in this device may present a risk of fire or chemical burn if mistreated. Do not recharge, disassemble, heat above 100 °C (212 °F) or incinerate. Replace battery with AutomationDirect part number D2-BAT-1 or CR2354 only. Use of another battery may present a risk of fire or explosion. Dispose of used battery properly. Keep away from children. Perchlorate Material, special disposal handling may apply.

C-more Replacement Parts



MAINTENANCE AND ACCESSORY INSTRUCTION SHEETS CAN BE VIEWED AND DOWNLOADED ONLINE AT: HTTP://WWW.AUTOMATIONDIRECT.COM/STATIC/MANUALS/EAUSERM/EAUSERM.HTML

DC Power Connector Part No. EA-DC-CON



Replacement 5-terminal DC power connector for C-more touch panels.

Part No. EA-8-BULB, EA-10-BULB, EA-12-BULB and EA-15-BULB



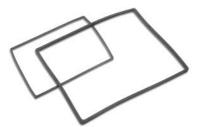
Backlight assembly, customer replaceable, for C-more 8", 10", 12" and 15" touch panels. The 8", 10" and 15" touch panels use two bulbs per panel and the 12" touch panels use one bulb per panel. The bulbs are packaged two per box for the 8", 10" and 15" touch panels and one per box for the 12" touch panels.

AC Power Connector Part No. EA-AC-CON



Replacement 3-terminal connector for C-more touch panel AC Power Adapters.

Part No. EA-6-GSK, EA-8-GSK, EA-10-GSK, EA-12-GSK and EA-15-GSK



Replacement NEMA 4/4X touch panel gaskets for C-more 6", 8", 10", 12" and 15" touch panels.

EA-10-BEZEL, EA-12-BEZEL and EA-15-BEZEL



panels. Gasket not included.

Part No. EA-6-ADPTR-GSK



for the C-more touch panel adapter plate.

Part No. EA-8-BEZEL,

Systems Overview Programmable

Field I/O Software

Drives

Starters

Motors & Gearbox

Steppers/

Controls

Proximity

Photo Sensors

Limit Switches

Encoders

Current Sensors

Pressure

Temperature

Pushbuttons/ Lights

Process Relays/ Timers

Comm.

Terminal Blocks &

Power Circuit Protection Enclosures Tools Pneumatics Appendix

Product



NEMA 4/4X bezel, customer replaceable, for C-more 8", 10", 12" and 15" touch

6-inch replacement NEMA 4/4X gasket

e10-53